

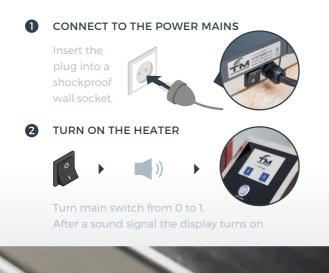
SURETHERM 10X

UNBOXING



Place one hand underneath the front recess and the other hand grabbing the cooling body. Lift the heater out of the box.

SET UP





Maintenance & Reliability Equipment maintenance made - easier + faster + safer e: info@mrequip.com.au m: +61 417 954 430 w: mrequip.com.au



THE WORKPIECE



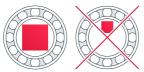
POSITIONING THE WORKPIECE



Place the workpiece in a horizontal or vertical position.



CHOOSING THE RIGHT YOKE





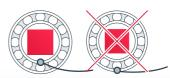
Use largest yoke available or stack two yokes to center the workpiece around the yoke.



USING THE TEMPERATURE PROBE



Plug in with the red dot facing upwards



Place the probe on the workpiece near the bore.

